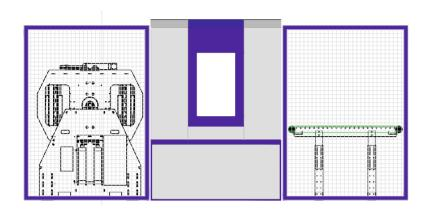
ITT-2

The industrial solution for medium to highest sized production quantities



ITT-2 1080, 1280 and 1680

The industrial solution for most efficient testing of all kind of tire and casing types in the new tire industry as well as industrial retreading. The focus of an ITT-2 setup with its dynamic and fast linear systems is on industrial applications in full-time operation (24h/7d).

The mechanical setup is available in three specific sizes (maximum diameter of 1080mm, 1280mm or 1680mm), optimized for a maximum throughput.


Typically, an ITT-2 is equipped with two or three measuring heads and an inline turn over fixture (TOF) for automatic bead-to-bead inspection, operated stand-alone with loader and unloader or embedded into a conveyor system (SDS or from customer) with defined interfaces for material and data handling.

Optional features -such as automatic barcode reading, tire contour detection, automatic anomaly detection with specific evaluation zones- allow a fully automated operation.

Your benefits

- modular design, adaptable to your specific requirements
- extendable for future expanding
- easy operation by user-friendly software
- HMI with touchscreen operation
- automatic tire contour detection for automated tire testing or predefined setting selection
- different test procedures for individual and specific tire testing
- special features such as


external crown inspection for aircraft and race tires 45° shearing angle for maximum sensitivity adapted image format for specific tire sizes













SDS Systemtechnik GmbH

NON-DESTRUCTIVE TIRE TESTING BY SDS TECHNOLOGY

Technical data and options

Tire Types motor cycle-, passenger car-, truck-, aircraft tires; radial and bias construction Testing Area crown, shoulder and upper sidewall from inside without flipping full bead to bead and turn-up area with tire flipping (manually or automated) Defect Types all kind of separations, trapped air, corrosion, loose wires, undercure, blister, Display of Results overview of all scans, single scans, single sector display as result- and video image Data Storage automatic, ISO compliant, backup manager for archiving to various media two door setup with inline turnover fixture (TOF) and pneumatic loader / unloader Turn Over Fixture with additional loading conveyor modules for reversed loading function* or offline with round about Conveyor System optional various modules, individual layouts and several interfaces for logistic solutions Barcode optional handheld barcode scanner or automated solutions, open data interfaces (FAR, etc.) Automatic Anomaly Detection optional with adjustable sensitivity, evaluations zones, polygonized area, statistical output (CVS) Computer System / PLC Industrial PC, Windows 7 / WAGO or optional Beckhoff, Rockwell* Remote Control via Internet Number of Measuring Heads 2 or 3 Dimensions L x W x H (mm) 4400 x 2400 x 2200 / 4800 x 2400 x 2400 6000 x 2900 x 2500 Weight 200 - 520 V / 16 - 32 Amp or country specific Pneumatic Connection 3PH / 50-60Hz 200 - 520 V / 16 - 32 Amp or country specific Pneumatic Connection R1/2", min. 7 bar (6 bar on request) Ambient Temperature ** +10°C to +35°C Color (RAL) blue (5002), silver (9007) or customer preference min. inner@ - max. outer@	Features	ITT-2 1080/1280	ITT-2 1680
full bead to bead and turn-up area with tire flipping (manually or automated) Defect Types all kind of separations, trapped air, corrosion, loose wires, undercure, blister, Display of Results overview of all scans, single scans, single sector display as result- and video image automatic, ISO compliant, backup manager for archiving to various media Loading / Unloading two door setup with inline turnover fixture (TOF) and pneumatic loader / unloader Turn Over Fixture with additional loading conveyor modules for reversed loading function* or offline with round about Conveyor System optional various modules, individual layouts and several interfaces for logistic solutions Barcode optional handheld barcode scanner or automated solutions, open data interfaces (FAR, etc.) Automatic Anomaly Detection optional with adjustable sensitivity, evaluations zones, polygonized area, statistical output (CVS) Computer System / PLC Industrial PC, Windows 7 / WAGO or optional Beckhoff, Rockwell* Remote Control via Internet Number of Measuring Heads 2 or 3 Dimensions L x W x H (mm) 4400 x 2400 x 2200 / 4800 x 2400 x 2400 6000 x 2900 x 2500 Weight 200 - 520 V / 16 - 32 Amp or country specific Pneumatic Connection 3PH / 50-60Hz R1/2", min. 7 bar (6 bar on request) Ambient Temperature ** +10°C to +35°C Color (RAL) blue (5002), silver (9007) or customer preference	Tire Types	motor cycle-, passenger car-, truck-, aircraft tires; radial and bias construction	
Defect Types all kind of separations, trapped air, corrosion, loose wires, undercure, blister, Display of Results overview of all scans, single scans, single sector display as result- and video image automatic, ISO compliant, backup manager for archiving to various media Loading / Unloading two door setup with inline turnover fixture (TOF) and pneumatic loader / unloader Turn Over Fixture with additional loading conveyor modules for reversed loading function* or offline with round about Conveyor System optional various modules, individual layouts and several interfaces for logistic solutions Barcode optional handheld barcode scanner or automated solutions, open data interfaces (FAR, etc.) Automatic Anomaly Detection optional with adjustable sensitivity, evaluations zones, polygonized area, statistical output (CVS) Computer System / PLC Industrial PC, Windows 7 / WAGO or optional Beckhoff, Rockwell* Remote Control Number of Measuring Heads 2 or 3 Dimensions L x W x H (mm) 4400 x 2400 x 2200 / 4800 x 2400 x 2400 6000 x 2900 x 2500 Weight 2300 kg / 2350 kg 3900 kg Electrical Connection 3PH / 50-60Hz Pneumatic Connection R1/2", min. 7 bar (6 bar on request) Ambient Temperature ** blue (5002), silver (9007) or customer preference	Testing Area	crown, shoulder and upper sidewall from inside without flipping	
Display of Results Overview of all scans, single scans, single sector display as result- and video image automatic, ISO compliant, backup manager for archiving to various media two door setup with inline turnover fixture (TOF) and pneumatic loader / unloader Turn Over Fixture with additional loading conveyor modules for reversed loading function* or offline with round about Conveyor System optional various modules, individual layouts and several interfaces for logistic solutions Barcode optional handheld barcode scanner or automated solutions, open data interfaces (FAR, etc.) Automatic Anomaly Detection optional with adjustable sensitivity, evaluations zones, polygonized area, statistical output (CVS) Computer System / PLC Industrial PC, Windows 7 / WAGO or optional Beckhoff, Rockwell* Remote Control Via Internet Number of Measuring Heads 2 or 3 Dimensions L x W x H (mm) 4400 x 2400 x 2200 / 4800 x 2400 x 2400 6000 x 2900 x 2500 Weight 2300 kg / 2350 kg 3900 kg Electrical Connection 3PH / 50-60Hz Pneumatic Connection R1/2", min. 7 bar (6 bar on request) Ambient Temperature ** +10°C to +35°C Color (RAL) blue (5002), silver (9007) or customer preference		full bead to bead and turn-up area with tire flipping (manually or automated)	
Data Storage automatic, ISO compliant, backup manager for archiving to various media two door setup with inline turnover fixture (TOF) and pneumatic loader / unloader Turn Over Fixture with additional loading conveyor modules for reversed loading function* or offline with round about Conveyor System optional various modules, individual layouts and several interfaces for logistic solutions Barcode optional handheld barcode scanner or automated solutions, open data interfaces (FAR, etc.) Automatic Anomaly Detection optional with adjustable sensitivity, evaluations zones, polygonized area, statistical output (CVS) Computer System / PLC Industrial PC, Windows 7 / WAGO or optional Beckhoff, Rockwell* Remote Control via Internet Number of Measuring Heads 2 or 3 Dimensions L x W x H (mm) 4400 x 2400 x 2200 / 4800 x 2400 x 2400 6000 x 2900 x 2500 Weight 2300 kg / 2350 kg 3900 kg Electrical Connection 3PH / 50-60Hz Pneumatic Connection R1/2", min. 7 bar (6 bar on request) Ambient Temperature ** +10°C to +35°C Color (RAL) blue (5002), silver (9007) or customer preference	Defect Types	all kind of separations, trapped air, corrosion, loose wires, undercure, blister,	
Loading / Unloading two door setup with inline turnover fixture (TOF) and pneumatic loader / unloader Turn Over Fixture with additional loading conveyor modules for reversed loading function* or offline with round about Conveyor System optional various modules, individual layouts and several interfaces for logistic solutions Barcode optional handheld barcode scanner or automated solutions, open data interfaces (FAR, etc.) Automatic Anomaly Detection optional with adjustable sensitivity, evaluations zones, polygonized area, statistical output (CVS) Computer System / PLC Industrial PC, Windows 7 / WAGO or optional Beckhoff, Rockwell* via Internet Number of Measuring Heads 2 or 3 Dimensions L x W x H (mm) 4400 x 2400 x 2200 / 4800 x 2400 x 2400 6000 x 2900 x 2500 Weight 2300 kg / 2350 kg 3900 kg Electrical Connection 3PH / 50-60Hz Pneumatic Connection R1/2", min. 7 bar (6 bar on request) Ambient Temperature ** +10°C to +35°C Color (RAL) blue (5002), silver (9007) or customer preference	Display of Results	overview of all scans, single scans, single sector display as result- and video image	
Turn Over Fixture with additional loading conveyor modules for reversed loading function* or offline with round about Conveyor System optional various modules, individual layouts and several interfaces for logistic solutions Barcode optional handheld barcode scanner or automated solutions, open data interfaces (FAR, etc.) Automatic Anomaly Detection optional with adjustable sensitivity, evaluations zones, polygonized area, statistical output (CVS) Computer System / PLC Industrial PC, Windows 7 / WAGO or optional Beckhoff, Rockwell* Remote Control via Internet Number of Measuring Heads 2 or 3 Dimensions L x W x H (mm) 4400 x 2400 x 2200 / 4800 x 2400 x 2400 6000 x 2900 x 2500 Weight 2300 kg / 2350 kg 3900 kg Electrical Connection 3PH / 50-60Hz 200 - 520 V / 16 - 32 Amp or country specific Pneumatic Connection R1/2", min. 7 bar (6 bar on request) Ambient Temperature ** +10°C to +35°C Color (RAL) blue (5002), silver (9007) or customer preference	Data Storage	automatic, ISO compliant, backup manager for archiving to various media	
Conveyor System Optional various modules, individual layouts and several interfaces for logistic solutions Barcode Optional handheld barcode scanner or automated solutions, open data interfaces (FAR, etc.) Automatic Anomaly Detection Optional with adjustable sensitivity, evaluations zones, polygonized area, statistical output (CVS) Computer System / PLC Industrial PC, Windows 7 / WAGO or optional Beckhoff, Rockwell* Via Internet Number of Measuring Heads 2 or 3 Dimensions L x W x H (mm) 4400 x 2400 x 2200 / 4800 x 2400 x 2400 6000 x 2900 x 2500 Weight 2300 kg / 2350 kg 3900 kg Electrical Connection 3PH / 50-60Hz Pneumatic Connection R1/2", min. 7 bar (6 bar on request) Ambient Temperature ** +10°C to +35°C Color (RAL) blue (5002), silver (9007) or customer preference	Loading / Unloading	two door setup with inline turnover fixture (TOF) and pneumatic loader / unloader	
Barcode optional handheld barcode scanner or automated solutions, open data interfaces (FAR, etc.) Automatic Anomaly Detection optional with adjustable sensitivity, evaluations zones, polygonized area, statistical output (CVS) Computer System / PLC Industrial PC, Windows 7 / WAGO or optional Beckhoff, Rockwell* Remote Control via Internet Number of Measuring Heads 2 or 3 Dimensions L x W x H (mm) 4400 x 2400 x 2200 / 4800 x 2400 x 2400 6000 x 2900 x 2500 Weight 2300 kg / 2350 kg 3900 kg Electrical Connection 3PH / 50-60Hz 200 - 520 V / 16 - 32 Amp or country specific Pneumatic Connection R1/2", min. 7 bar (6 bar on request) Ambient Temperature ** +10°C to +35°C Color (RAL) blue (5002), silver (9007) or customer preference	Turn Over Fixture	with additional loading conveyor modules for reversed loading function* or offline with round about	
Automatic Anomaly Detection optional with adjustable sensitivity, evaluations zones, polygonized area, statistical output (CVS) Computer System / PLC Industrial PC, Windows 7 / WAGO or optional Beckhoff, Rockwell* Remote Control Number of Measuring Heads 2 or 3 Dimensions L x W x H (mm) 4400 x 2400 x 2200 / 4800 x 2400 x 2400 Weight 2300 kg / 2350 kg 3900 kg Electrical Connection 3PH / 50-60Hz Pneumatic Connection R1/2", min. 7 bar (6 bar on request) Ambient Temperature ** +10°C to +35°C Color (RAL) blue (5002), silver (9007) or customer preference	Conveyor System	optional various modules, individual layouts and several interfaces for logistic solutions	
Computer System / PLC Industrial PC, Windows 7 / WAGO or optional Beckhoff, Rockwell* Remote Control Via Internet 2 or 3 Dimensions L x W x H (mm) 4400 x 2400 x 2200 / 4800 x 2400 x 2400 Weight 2300 kg / 2350 kg 3900 kg Electrical Connection 3PH / 50-60Hz Pneumatic Connection R1/2", min. 7 bar (6 bar on request) Ambient Temperature ** +10°C to +35°C Color (RAL) blue (5002), silver (9007) or customer preference	Barcode	optional handheld barcode scanner or automated solutions, open data interfaces (FAR, etc.)	
Remote Control via Internet Number of Measuring Heads 2 or 3 Dimensions L x W x H (mm) 4400 x 2400 x 2200 / 4800 x 2400 x 2400 6000 x 2900 x 2500 Weight 2300 kg / 2350 kg 3900 kg Electrical Connection 3PH / 50-60Hz 200 - 520 V / 16 - 32 Amp or country specific Pneumatic Connection R1/2", min. 7 bar (6 bar on request) Ambient Temperature ** +10°C to +35°C Color (RAL) blue (5002), silver (9007) or customer preference	Automatic Anomaly Detection	optional with adjustable sensitivity, evaluations zones, polygonized area, statistical output (CVS)	
Number of Measuring Heads 2 or 3 Dimensions L x W x H (mm) 4400 x 2400 x 2200 / 4800 x 2400 x 2400 6000 x 2900 x 2500 Weight 2300 kg / 2350 kg 3900 kg Electrical Connection 3PH / 50-60Hz 200 - 520 V / 16 - 32 Amp or country specific Pneumatic Connection R1/2", min. 7 bar (6 bar on request) Ambient Temperature ** +10°C to +35°C Color (RAL) blue (5002), silver (9007) or customer preference	Computer System / PLC	Industrial PC, Windows 7 / WAGO or optional Beckhoff, Rockwell*	
Dimensions L x W x H (mm) 4400 x 2400 x 2200 / 4800 x 2400 x 2400 6000 x 2900 x 2500 Weight 2300 kg / 2350 kg 3900 kg Electrical Connection 3PH / 50-60Hz 200 - 520 V / 16 - 32 Amp or country specific Pneumatic Connection R1/2", min. 7 bar (6 bar on request) Ambient Temperature ** +10°C to +35°C Color (RAL) blue (5002), silver (9007) or customer preference	Remote Control	via Internet	
Weight2300 kg / 2350 kg3900 kgElectrical Connection 3PH / 50-60Hz200 - 520 V / 16 - 32 Amp or country specificPneumatic ConnectionR1/2", min. 7 bar (6 bar on request)Ambient Temperature **+10°C to +35°CColor (RAL)blue (5002), silver (9007) or customer preference	Number of Measuring Heads	2 or 3	
Electrical Connection 3PH / 50-60Hz 200 - 520 V / 16 - 32 Amp or country specific R1/2", min. 7 bar (6 bar on request) Ambient Temperature ** +10°C to +35°C Color (RAL) blue (5002), silver (9007) or customer preference	Dimensions L x W x H (mm)	4400 x 2400 x 2200 / 4800 x 2400 x 2400	6000 x 2900 x 2500
Pneumatic Connection R1/2", min. 7 bar (6 bar on request) Ambient Temperature ** +10°C to +35°C Color (RAL) blue (5002), silver (9007) or customer preference	Weight	2300 kg / 2350 kg	3900 kg
Ambient Temperature ** +10°C to +35°C Color (RAL) blue (5002), silver (9007) or customer preference	Electrical Connection 3PH / 50-60Hz	200 - 520 V / 16 - 32 Amp or country specific	
Color (RAL) blue (5002), silver (9007) or customer preference	Pneumatic Connection	R1/2", min. 7 bar (6 bar on request)	
	Ambient Temperature **	+10°C to +35°C	
min. innerØ - max. outerØ Ø 12" - 1080 / 1280 mm Ø 12" - 1680 mm	Color (RAL)	blue (5002), silver (9007) or customer preference	
	min. innerØ - max. outerØ	Ø 12" - 1080 / 1280 mm	Ø 12" - 1680 mm
min./max width (mm) 100 mm - 460 / 560 mm 100 mm - 660 mm	min./max width (mm)	100 mm - 460 / 560 mm	100 mm - 660 mm
Test capacity tires/hour. crown 2, 3 head *** 65, 65 / 60, 60 50, 50	Test capacity tires/hour. crown 2, 3 head ***	65, 65 / 60, 60	50, 50
Test capacity tires/hour. bead to bead 2, 3 head *** 22, 33 / 20, 30 17, 25	Test capacity tires/hour. bead to bead 2, 3 head ***	22, 33 / 20, 30	17, 25

SDS Systemtechnik GmbH Rudolf-Diesel-Strasse 7 D-75365 Calw-Stammheim

Phone +49 (0) 7051 / 93154-0 Fax +49 (0) 7051 / 93154-99

www.sds-systemtechnik.com info@sds-systemtechnik.de



SDS Systemtechnik GmbH Central Marketing 5001 Puddledock Rd. Prince George, VA 23875

Phone 804.733.4684 Fax 804.733.8603

www.central-marketing.com edd.burleson@central-marketing.com

^{***} ITT-2 configuration typically always as double door setup, double or triple head configuration and with automatic turnover fixture (TOF) test cycle with with 8 sectors / 40 mbar, typical rest time and Windows 7; tires are loaded continuously